
FOR LEASE | 1 Office Suite Available

Easy Access, 1 floor office suites, separate entrances

Cromwell West, 154-160-162 West Street, Cromwell, CT 06416 Bldg 2 (162 West) – Ste E – 2,798± SF | LEASE RATE: \$3,264/month plus utilities (\$14.00/SF)

Ranked in Top 50 Commercial Firms in U.S.











Property Highlights

- 1 office suite available
- Bldg 2 | Suite E: 2,798± SF
- Will Subdivide to 1,500± SF
- 1 story buildings
- 4.96/1000 parking ratio
- Traffic: 13,850 ADT
- On Building & Monument Signage
- Zoning: LB
- Rt 9 Exit 19
- Excellent visibility on Rt. 372
- Traffic Count: 13,850 ADT
- Many area amenities

For more information contact: Luke Massirio | 860.761.6016 | Imassirio@orlcommercial.com

O,R&L Commercial Integrated Real Estate Services | www.orlcommercial.com

FOR LEASE | 1 Office Suite Available

Easy Access, 1 floor office suites, separate entrances

Cromwell West, 154-160-162 West Street, Cromwell, CT 06416 Bldg 2 (162 West) - Ste E - 2,798± SF | LEASE RATE: \$3,264/month plus utilities (\$14.00/SF)



Ranked in Top 50 Commercial Firms in U.S.

BUILDING INFORMATION

GROSS BLD. AREA 13,500± SF in each building AVAILABLE AREA Bldg 2 | Suite E: 2,798± SF

MAX CONTIGUOUS AREA 2,798± SF

WILL SUBDIVIDE 1,500± SF

NUMBER OF FLOORS 1

FLOOR PLATE 13,500 SF

CONSTRUCTION Masonry

ROOF TYPE Flat / Asphalt Shingle

YEAR BUILT 1985

MECHANICAL EQUIPMENT

AIR CONDITIONING 100% AC

TYPE OF HEAT Gas Forced Air

SPRINKLERED No

COMMENTS Cubicles can be added

OTHER TENANTS Rossi Group

Beacon Services Feet First Foot Care

SITE

SITE AREA 3.53 acres

ZONING LB

PARKING 4.96/1000, 67 spaces

SIGNAGE On Building and Monument

VISIBILITY Excellent on Rt. 372

FRONTAGE ±437'

HWY.ACCESS Rt. 9, I-91, Rt. 372

TRAFFIC COUNT 13,850 ADT

UTILITIES

SEWER/WATER City

GAS Yes

EXPENSES

RE TAXES ☐ Tenant ☑ Landlord

UTILITIES ☐ Tenant ☑ Landlord

INSURANCE ☐ Tenant ☑ Landlord

MAINTENANCE ☐ Tenant ☑ Landlord

JANITORIAL ☑Tenant ☐ Landlord

Property Highlights

- 1 office suite available
- Bldg 2 | Suite E: 2.798± SF
- Will Subdivide to 1,500± SF
- 1 story buildings
- 4.96/1000 parking ratio
- Traffic: 13,850 ADT
- On Building & Monument Signage
- Zoning: LB
- Rt 9 Exit 19
- Many area amenities
 - Shopping, Banking, Dining





Scan the QR Code below with the camera on your smart phone to access our website.



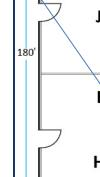
FIND US ON

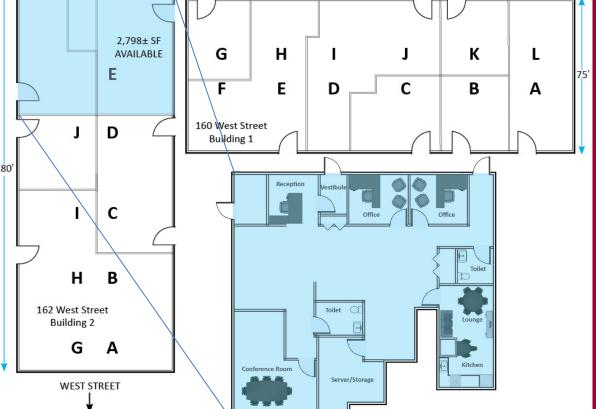












AREA RETAIL McDonald's, KFC, D'Angelo's, Stop & Shop, People's United Bank, Dairy Queen, ShopRite, etc. PARKING

For more information contact: Luke Massirio | 860.761.6016 | Imassirio@orlcommercial.com