1952 Whitney Ave, Hamden, CT 06517 **LEASE RATE: Call Listing Broker**













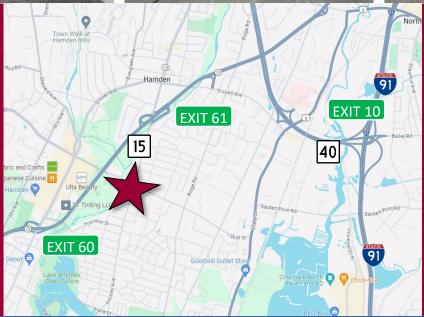




STAY UP TO DATE ON **OUR LISTINGS!**

Scan the QR Code below with the camera on your smart phone to sign-up for email notifications.





Property Highlights

- Professional Medical Office Space
- 2 Elevators
- 12,942± SF Available
 - o 902± SF #LL0 Gr FL
 - o 4.628± SF #101 1st FL

 - o 3,570± SF #202 2nd FL
 - o 1,410± SF #301 3rd FL
 - o 996± SF #305 3rd FL
 - o 1.436± SF #307 3rd FL
- Canopy for Covered Patient Dropoff / Pick-up
- Great Visibility with over 15,000+
- Ample Parking, 4.15/1,000
- Convenient Access to Highways, Route 15 & I-91
- Close Proximity to Hospitals

For more information contact:

J. Richard Lee | 203-643-1006 | rlee@orlcommercial.com or Will Braun | 203-804-6001 | wbraun@orlcommercial.com

O,R&L Commercial Integrated Real Estate Services | www.orlcommercial.com

2 Summit Place, Branford, CT 06450 • Tel: (203) 488-1555 • Fax: (203) 315-4046 | 2340 Silas Deane Highway, Rocky Hill, CT 06067 • Tel: (860) 721-0033 • Fax: (860) 721-7882 While the information contained herein has been obtained from sources deemed to be reliable, no guarantee is made as to its accuracy.



Ranked in Top 50 Commercial Firms in U.S. 1952 Whitney Ave, Hamden, CT 06517 **LEASE RATE: Call Listing Broker**

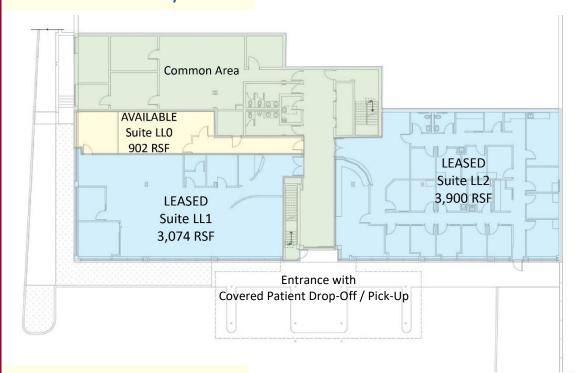
Property Highlights

- Professional Medical Office Space for Lease
- 2 Elevators
- 12.942± SF Available
 - o 902± SF #LL0 Gr FL
 - 4,628± SF #101 1st FL
 - o 3,570± SF #202 2nd FL

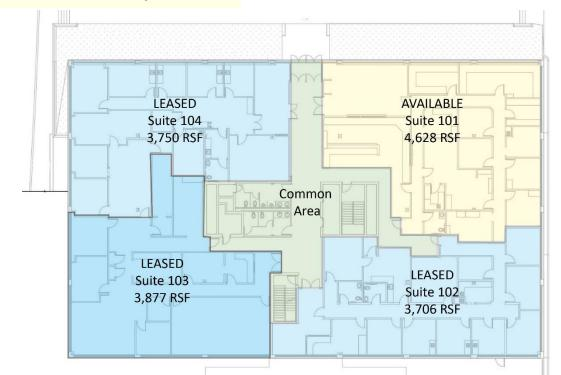
 - o 1,410± SF #301 3rd FL
 - o 996± SF #305 3rd FL 1.436± SF - #307 - 3rd FL
- Canopy for Covered Patient
- Drop-off / Pick-up
- Great Visibility with over 15,000 ADT
- Ample Parking, 4.15/1,000
- Convenient Access to Highways, Route 15 & I-91
- Close Proximity to Hospitals
- Many area amenities
 - Shopping
 - Banking
 - Dining

Ground Floor Availability - 902± SF

Virtual Tour



First Floor Availability - 4,628± SF



Scan the QR Code below with a barcode scanner on your smart phone to access our website.



FIND US ON











For more information contact:

J. Richard Lee | 203-643-1006 | rlee@orlcommercial.com or Will Braun | 203-804-6001 | wbraun@orlcommercial.com

O,R&L Commercial Integrated Real Estate Services | www.orlcommercial.com

2 Summit Place, Branford, CT 06450 • Tel: (203) 488-1555 • Fax: (203) 315-4046 | 2340 Silas Deane Highway, Rocky Hill, CT 06067 • Tel: (860) 721-0033 • Fax: (860) 721-7882 While the information contained herein has been obtained from sources deemed to be reliable, no guarantee is made as to its accuracy.

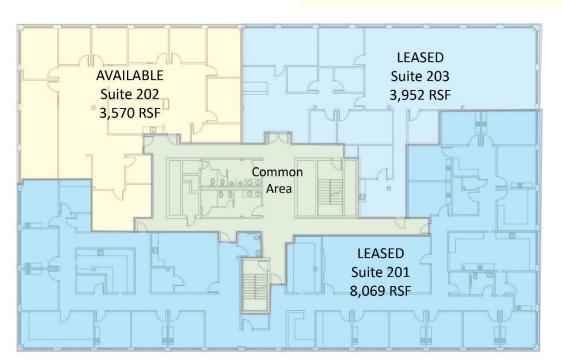
1952 Whitney Ave, Hamden, CT 06517 LEASE RATE: Call Listing Broker





Ranked in Top 50 Commercial Firms in U.S.

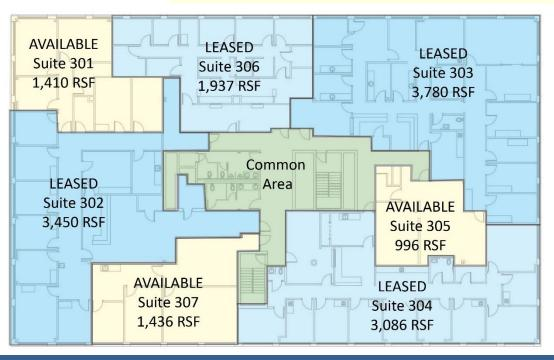
Second Floor Availability - 3,570± SF



Property Highlights

- Professional Medical Office Space for Lease
- 2 Elevators
- 12.942± SF Available
 - o 902± SF #LL0 Gr FL
 - 4,628± SF #101 1st FL
 - o 3,570± SF #202 2nd FL
- o 1,410± SF #301 3rd FL
- o 996± SF #305 3rd FL
- 1.436± SF #307 3rd FL
- Canopy for Covered Patient Drop-off / Pick-up
- Great Visibility with over 15,000 ADT
- Ample Parking, 4.15/1,000
- Convenient Access to Highways, Route 15 & I-91
- Close Proximity to Hospitals
- Many area amenities
- Shopping
- Banking
- Dining

Third Floor Availability – 1,410± SF, 1,436± SF & 996± SF



Scan the QR Code below with a barcode scanner on your smart



FIND US ON











For more information contact:

J. Richard Lee | 203-643-1006 | rlee@orlcommercial.com or Will Braun | 203-804-6001 | wbraun@orlcommercial.com

1952 Whitney Ave, Hamden, CT 06517 **LEASE RATE: Call Listing Broker**

Virtual Tour

Ranked in Top 50 Commercial Firms in U.S.

BUILDING INFORMATION

RENTABLE AREA 55,524± SF AVAILABLE AREA 12.942± SF MAX CONTIGUOUS AREA 4,628± SF MIN AVAILABLE AREA 902± SF OCCUPANCY LEVEL 77% NUMBER OF FLOORS 4 FLOOR PLATE 13.500± CONSTRUCTION Steel, Masonry ROOF TYPE T&G / Rubber

YEAR BUILT 1977, Current Renovations

MECHANICAL EQUIPMENT

AIR CONDITIONING Central Air TYPE OF HEAT Gas, Hydro Air ELEVATOR(S) Yes, 2

DIRECTIONS I-91 to Exit 40 (connector) to

Whitney Ave or Route 15 to Exit 60 or 61 to Whitney Ave

SITE INFORMATION

SITE AREA 3.31± Acres ZONING T4 PARKING 4.15/1,000 – 224 Spaces VISIBILITY Excellent FRONTAGE 200+ Feet HWY ACCESS I-91, Route 15 TRAFFIC COUNT 15,400+

UTILITIES

SEWER Public Connected WATER Public Connected GAS Yes

EXPENSES

RE TAXES ☑ Tenant ☐ Landlord UTILITIES ☑ Tenant ☐ Landlord INSURANCE ☑ Tenant ☐ Landlord MAINTENANCE ☑ Tenant ☐ Landlord JANITORIAL ☑ Tenant ☐ Landlord

COMMENTS O,R&L Commercial is pleased to present multiple suites of Medical Office space for Lease in 55,524± SF building located on Whitney Ave in Hamden, CT. The building has been beautifully renovated and includes a covered canopy for patient drop-off/pick-up, 2 elevators, ample parking, great frontage & visibility, along with convenient access to highways.

Property Highlights

- Professional Medical Office Space for Lease
- 2 Elevators
- 12.942± SF Available o 902± SF - #LL0 - Gr FL
 - 4,628± SF #101 1st FL
 - 3,570± SF #202 2nd FL

 - 1,410± SF #301 3rd FL
 - 996± SF #305 3rd FL
 - 1.436± SF #307 3rd FL
- Canopy for Covered Patient Drop-off / Pick-up Great Visibility with over
- 15,000 ADT
- Ample Parking, 4.15/1,000
- Convenient Access to Highways, Route 15 & I-91
- Close Proximity to Hospitals
- Many area amenities
 - Shopping
 - Banking
 - Dining

1952 Whitney Ave

Scan the QR Code below with a barcode scanner on your smart phone to access our website.



FIND US ON











For more information contact:

J. Richard Lee | 203-643-1006 | rlee@orlcommercial.com or Will Braun | 203-804-6001 | wbraun@orlcommercial.com